### End of Year Report Class Results 20XX-XX



TEACHER NAME:	DISTRICT ID
DISTRICT:	STATE:
SCHOOL:	

Student Name	Grade	Subject	EEs Tested	EEs at or	Skills Mastered	Achievement Level	
		above Target					
	3	English Language Arts	10	4	34	At Target	
		Mathematics	8	0	11	Approaching Target	
	4	English Language Arts	11	0	0	Emerging	
		Mathematics	8	0	0	Emerging	

#### **Achievement Levels**

The student demonstrates *emerging* understanding of and ability to apply content knowledge and skills represented by the Essential Elements.

The student's understanding of and ability to apply targeted content knowledge and skills represented by the Essential Elements is *approaching the target*.

The student's understanding of and ability to apply content knowledge and skills represented by the Essential Elements is at target.

The student demonstrates **advanced** understanding of and ability to apply targeted content knowledge and skills represented by the Essential Elements.



# **School Aggregate Report**

### **Achievement Summaries**

Overall performance on DLM assessments is described in the Number of Students Achieving at Each Performance Level report. Achievement is described using four performance levels.

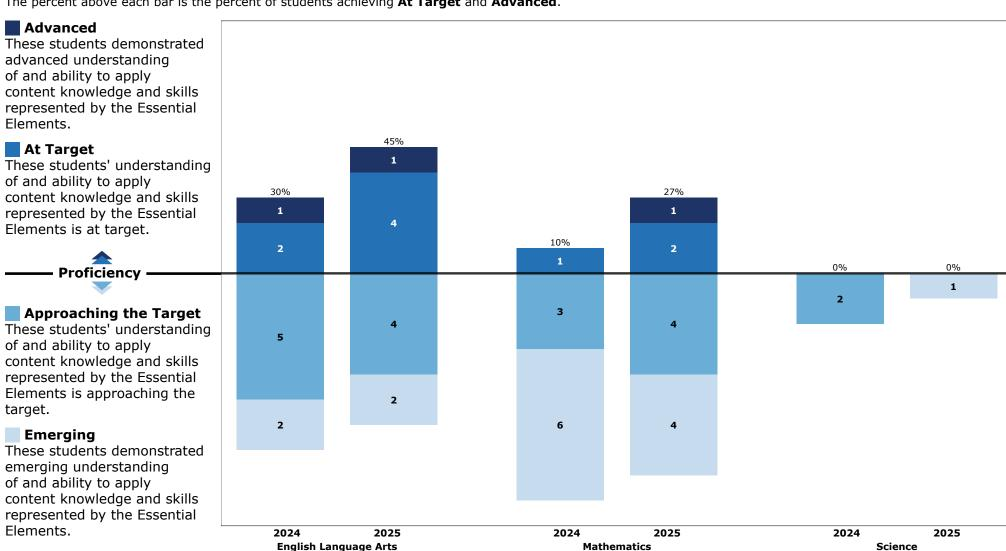
This report shows the number of students in the school achieving at each performance level on DLM assessments in the subjects tested in the past two years. This report can be used to understand overall student achievement in each year. The previous year's results are included for comparison.

STATE: DLM State
DISTRICT: DLM District
SCHOOL: DLM School



### **Number of Students Achieving at Each Performance Level**

This report shows the number of students across all grades in the DLM School achieving at each performance level on DLM assessments in the past two years. The percent above each bar is the percent of students achieving **At Target** and **Advanced**.



• Numbers that do not fit inside of the bar section are not displayed.



# **District Aggregate Report**

### **Achievement Summaries**

Overall performance on DLM assessments is described in the Number of Students Achieving at Each Performance Level reports. Achievement is described using four performance levels.

These reports show the number of students in the district achieving at each performance level on DLM assessments in the subjects tested in the past two years. Reports show overall performance across all students in the district and performance by grade level. These reports can be used to understand overall student achievement in each year. The previous year's results are included for comparison.

### **Contents**

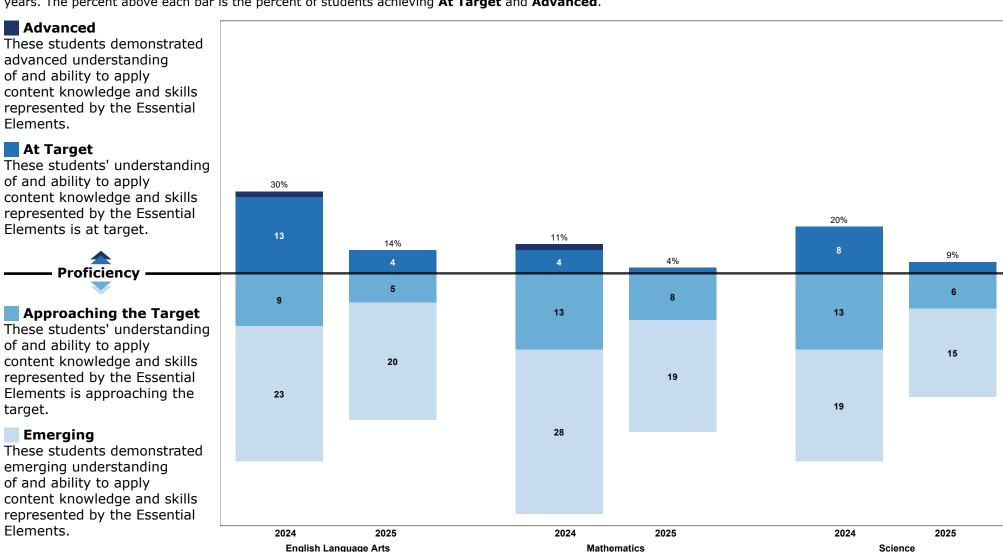
Achievement Summary – Overall	. 2
Achievement Summary by Grade – English Language Arts	3
Achievement Summary by Grade – Mathematics	. 4
Achievement Summary by Grade – Science	5

STATE: DLM State
DISTRICT: DLM District
DISTRICT ID: 123456



## **Number of Students Achieving at Each Performance Level**

This report shows the number of students across all grades and schools in DLM District achieving at each performance level on DLM assessments in the past two years. The percent above each bar is the percent of students achieving **At Target** and **Advanced**.



• Numbers that do not fit inside of the bar section are not displayed.

#### **District Aggregate Report Achievement Summary - By Grade**

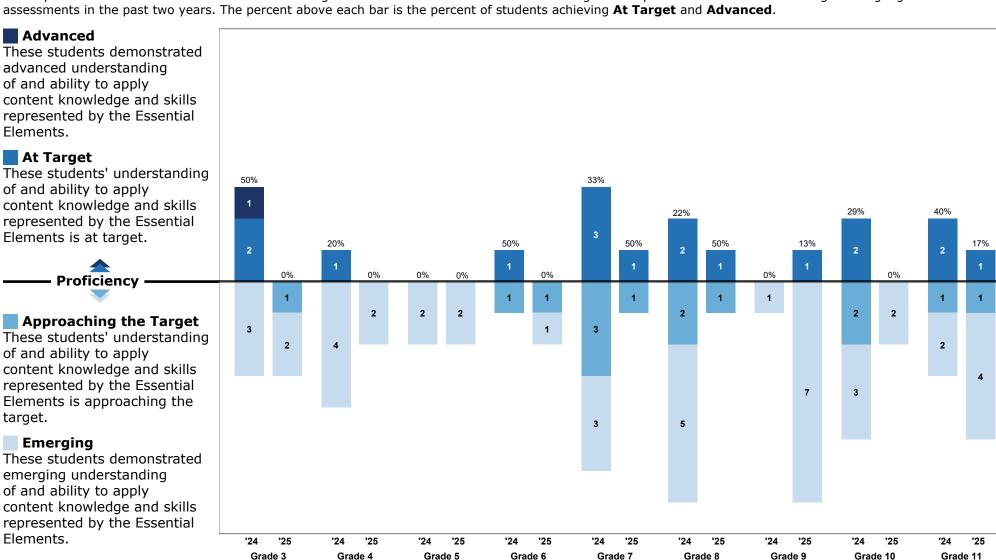
REPORT DATE: MM-DD-YYYY

STATE: DLM State DISTRICT: DLM District DISTRICT ID: 123456



# Number of Students Achieving at Each Performance Level in English Language Arts by Grade

This report shows the number of students across all grades and schools in DLM District achieving at each performance level on DLM English Language Arts assessments in the past two years. The percent above each bar is the percent of students achieving **At Target** and **Advanced**.



- Grades not assessed in English language arts in [current year] are not displayed. N/A indicates that the grade was not assessed in [previous year].
- Numbers that do not fit inside of the bar section are not displayed.

## End of Year Report State Results 20XX-XX



STATE:

Grade	Subject	Number of Students Tested	Emerging	Approaching Target	At Target	Advanced	At Target or Advanced
3	English Language Arts	89	44	20	24	1	28%
	Mathematics	89	57	31	1	0	1%
4	English Language Arts	119	44	30	41	4	38%
	Mathematics	120	69	39	7	5	10%
5	English Language Arts	106	45	26	31	4	33%
	Mathematics	106	69	26	6	5	10%
	Science	104	85	7	11	1	12%
6	English Language Arts	107	51	38	15	3	17%
	Mathematics	107	85	17	2	3	5%
7	English Language Arts	122	41	55	18	8	21%
	Mathematics	123	85	24	6	8	11%
8	English Language Arts	104	61	30	13	0	13%
	Mathematics	105	71	23	10	1	10%
	Science	89	56	20	13	0	15%
10	Science	106	74	15	15	2	16%
11	English Language Arts	114	62	37	14	1	13%
	Mathematics	115	74	34	5	2	6%

### End of Year Report State Results 20XX-XX



STATE:

#### **Achievement Levels**

The student demonstrates *emerging* understanding of and ability to apply content knowledge and skills represented by the Essential Elements.

The student's understanding of and ability to apply targeted content knowledge and skills represented by the Essential Elements is *approaching the target*.

The student's understanding of and ability to apply content knowledge and skills represented by the Essential Elements is *at target*.

The student demonstrates **advanced** understanding of and ability to apply targeted content knowledge and skills represented by the Essential Elements.